## **Learn About Sequencing Activities**

Sequencing activities help students to arrange information in a logical order, making it easier to track information over time.

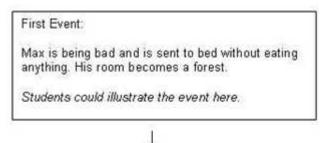
### Chain-of-Events

The use of a chain-of-events graphic organizer is a valuable way to:

- Organize steps in a procedure
- Trace plot development in a story or novel
- Document actions of a character
- Record the important stages of an event

## Chain-of-Events for Where the Wild Things Are by Maurice Sendak

This is a sample graphic organizer a student might create.





Max sails on his boat to the land of the wild things. They call him the king of all wild things. They have a parade and jump around.

Students could illustrate the event here.



#### Third Event:

Max gets sad and lonely and misses his home. He sails back to his room and finds his dinner waiting for him.

Students could illustrate the event here.

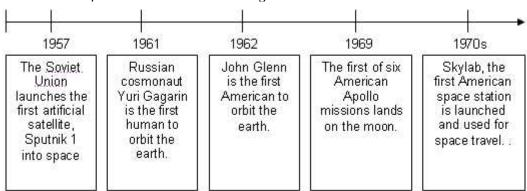
### **Timelines**

Like a chain-of-events organizer, timelines help students place events and people in chronological order. Throughout a lesson or unit, students can add to the timeline, use it as a reference and a benchmark to make sense of dates and events and to see patterns in history. By sequencing important events, students can make connections to past and current content. Individual and class timelines can be effective ways to represent events and time periods.

1

# **Space Exploration Timeline**

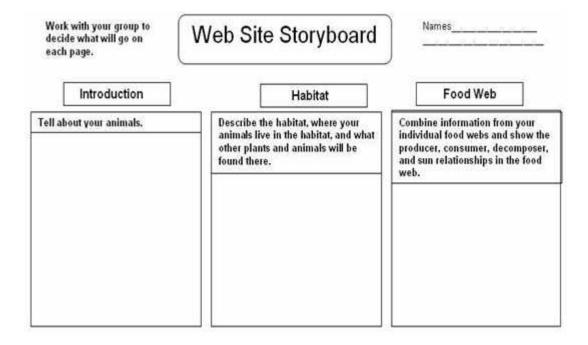
This is a sample timeline a student might create.



# **Storyboard Planners**

Storyboard planners are helpful ways to construct ideas and organize information before creating a product. Students can create storyboards, using multimedia technology or paper and pencil. These storyboards can be used as a pre-writing or brainstorming activity before students create a final product. The storyboards can be checked by a peer or teacher to make sure the student is on-track and provide feedback before getting to work.

This is a sample storyboard a student might use.
This storyboard is from the Unit Plan, <u>African Adventure Safari</u> from <u>Designing Effective Projects</u>.



## Conservation Survival Strategies Compare Describe how your animals get along in their habitat, What Find out about the health of your Compare your animal to other animals in their habitat. Compare animals or to humans (size, speed, adaptations do they have to make longevity, sensory acuity, food populations over time. Compare them perfect for their niche? What consumption, care of young, etc.) risks over time, Give suggestions would happen if there were too for how people can help. many or too few of any one animal?